"We're Hungry for Good Books!"

Second Quarter Book Sharing Project

This quarter you will be creating book sandwiches! Get Mom and Dad to help you think about your book and create this delicious project! Be sure to color each layer.

- 1. Write the book title, author, illustrator (if there is one), and your name the BREAD top.
- 2. Write a one-paragraph summary of the book on the LETTUCE. A paragraph has at least five sentences.
- 3. Describe or draw the book's setting on the TOMATO.
- 4. Describe the main character in one paragraph on the MEAT.
- 5. Write about a part of the book that made you happy on the CHEESE.
- 6. Describe a part of the book that you thought was sweet or sad on the ONION.
 - Also write what you thought of the book.
- 7. Tell what you liked or didn't like about the author's writing style on the BREAD bottom.
- 8. Last put your sandwich together. Fasten it all together with a brad or a ring.
 - Practice presenting your project slowly, clearly, and with expression.
 - Practice looking up and making eye contact while you are presenting.
 - Think about questions your friends might ask you about your story.

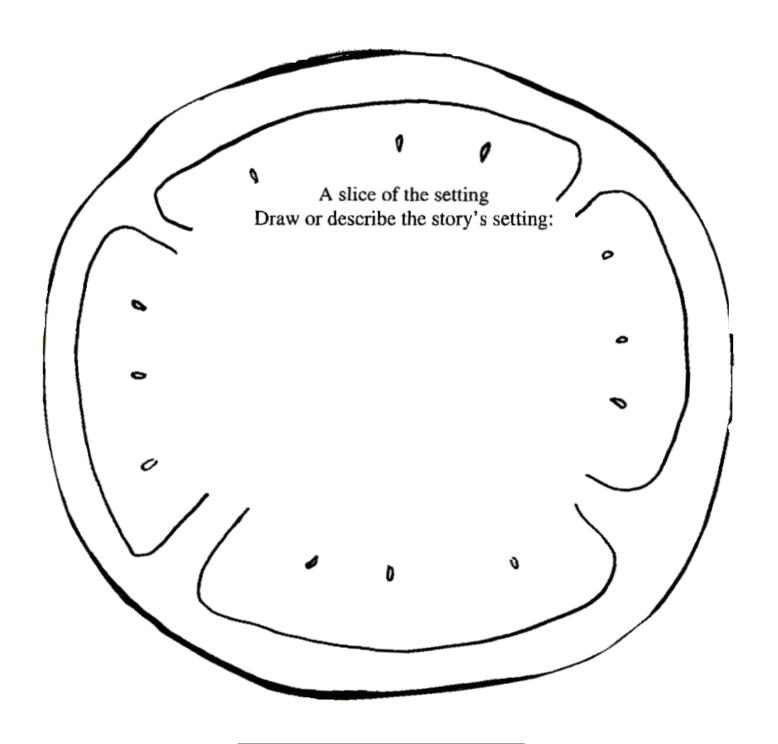
You will be sharing your book	pro	o iect on:	
7 ou will be shalling your book	יט וע י		

		8	8	
	Title of Book:	d		_ ,)
	Author:			_
	Illustrator:			
	Your Name:			_
1.				
0				. /
	•	*	8	•//

Bread top—be sure to cut it out color it!

		~	~
Lettuce Sum:	marize the book		
<i></i>			}
	~		


Lettuce—be sure to cut it out color it!



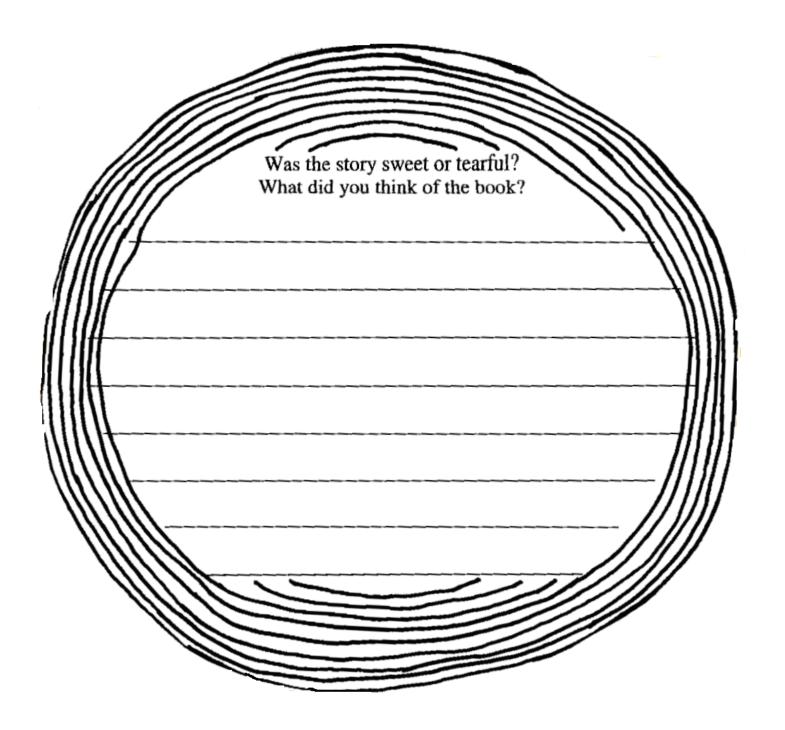
Tomato—be sure to cut it out color it!

V.	Tho is the ment of the storm? Describe the
•	ho is the meat of the story? Describe the main character:
,	
- · 	

Meat—be sure to cut it out color it!



Cheese—be sure to cut it out color it!



Onion—be sure to cut it out color it!

Tell what you	ı liked or didn't	like about the a	uthor's style of	
writing this b	ook.			
-				
	Total Control of the			
N.				

Bottom bread—be sure to cut it out color it!